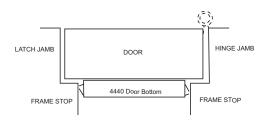
Phone: 800-647-7874 Fax: 800-255-7874

Dual Actuated Automatic Door Bottoms

WILL NOT FUNCTION ON PAIRS OF DOORS

- · Actuated by frame stop on both ends
- · Low compression & operating force
- · Concealed fasteners
- For pairs use matching single actuated door bottoms shown below



All products this page

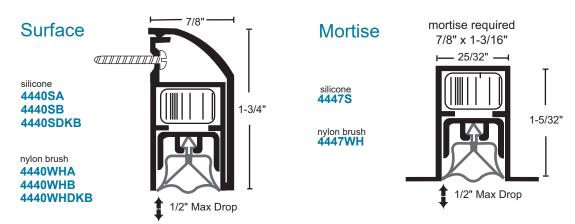






silicone is gray gray brush with mill finish and anodized aluminum black brush with gold and DKB

A- anodized aluminum
B - gold
DKB - dark bronze
no suffix - mill aluminum



Furnished 1-3/8" shorter than ordered to fit between stops on frame. (i.e. 36" is furnished 34-5/8") #6 x 3/4" TEK furnished

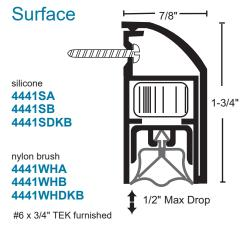
Furnished 1/4" shorter than ordered to fit net door width. (i.e. 36" is furnished 35-3/4" net) #4 x 5/8" SMS furnished

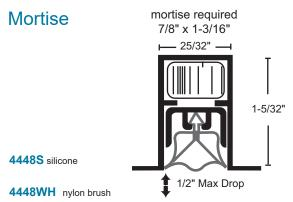
Available 24" to 96" in length. May be field cut up to 3".

Single Actuated Automatic Door Bottoms

- · Matches design of dual actuated door bottoms. For use on pairs of doors or field size for single doors
- · Low compression & operating force
- · Concealed fasteners

Drop Bar with Nylon Brush suffix "WH"





Furnished 1/4" shorter than ordered to fit net door size. (i.e. 36" is furnished 35-3/4" net) #4 x 5/8" SMS furnished

HANDED - NOT FIELD REVERSIBLE

Available 24" to 96" in length. May be field cut up to 3".